

AIR SOURCE HEAT PUMP ALPHA HYDRO



ALPHAHYDRO

INFORMATION



The UK has set out to achieve Net Zero carbon emissions by 2050 and the government is encouraging householders to consider making the switch to renewable technologies not only to help lower our national carbon footprint, but also to future-proof their homes in the event of a change to our energy infrastructure.

Now is an important time to consider all options for updating heating systems and adopt a low-carbon solution. The Alpha Hydro offers a single-phase heat pump in a choice of outputs paired with a pre-plumbed 200 litre cylinder and Smartech control to provide the ultimate in renewable heating efficiency.

KEY FEATURES:

- + Ideal retrofit and new build renewable solution
- + Exceptionally high energy efficient cylinder - 56W heat loss (Energy Class B)

:=:

Alpha

- + Fully modulating Grundfos UPMXL 15-125 pump fitted for all system sizes
- + High grade 316 stainless steel cylinder and manifold with brass connections
- + Soft blanket high grade insulation with zero GWP and ODP
- + 13A Switched spur power connection drawing Max 10.5A
- + Total cylinder weight 65kg (empty) and 272kg (full)
- + Easy pipework connections and simple wiring + Built-in control panel
- + MCS certified
- + Connect and Notify Approved
- + Up to 5 year warranty with an approved design and commissioning

ALPHA HYDRO: PACKAGED HEAT PUMP SOLUTION

The Alpha Hydro is a complete packaged solution comprising a single-phase heat pump in a choice of outputs, paired with a pre-plumbed 200 litre cylinder and Smartech control. Select one individual component from each of the sections A, B and C below to meet the required specification.

	Description	Part number
SECTION A	200 litre pre-plumbed cylinder	3.033315
SECTION B	Hydro 5kW heat pump	3.033307
	Hydro 8kW heat pump	3.033309
	Hydro 12kW heat pump	3.033311
	Hydro 16kW heat pump	3.033313
SECTION C	Smartech control	3.030909

HOW TO MEET DESIRED HOT WATER VOLUMES

Data below is for the Alpha Hydro heat pump package with 200L Pre-plumb cyclinder

House Type	Average Occupancy	Building heat load - notional	Heat Pump size	Floor Area	Recommended stored hot water temp*	Equivalent volume at 40°C draw off with 207 L at 50°C (BS6700 - NHBC/MCS)	Full heat from Cold 10°C	Re-heat after draw off - 60L
1 Bed (1 Bath)	2	3000 Watts	5 kW	50 - 60 m²	50°C	276 L (150L)	200 mins	58 mins
2 Bed (1 Bath)	3	4000 Watts	5 kW	60 - 80 m²	50°C	276 L (180L)	200 mins	58 mins
3 Bed (2 Bath)	5	5500 Watts	8 kW	80 - 110m²	50°C	276 L (210)	119 mins	35 mins
4 Bed (2 Bath)	6	6500 Watts	8 kW	100 - 130 m²	55°C	310 L (250)	119 mins	35 mins
5 Bed (3 Bath)	7	7500 Watts	8 kW	110 - 140 m²	55°C	310 L (300)	119 mins	35 mins
6 Bed (3 Bath)	8	9000 Watts	12 kW	115 - 150 m²	55°C	310 L (300)	49 mins	15 mins

* Anti-Legionella cycles are programable to raise to 60°C.

NHBC GUIDANCE

Hot water storage for notional draw-off requirements should be not less than shown in the following table. Where appliances are to be installed requiring greater amounts of hot water, the storage capacity should be increased accordingly:

Home with	Bath	Bath and showers*	Two
Shower	only		Baths
60L	120L	145L	180L

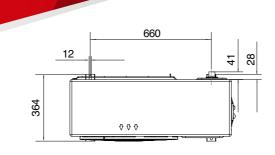
*max. 2 showers (excludes instantaneous electric showers).

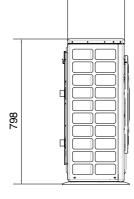


ALPHA HYDRO

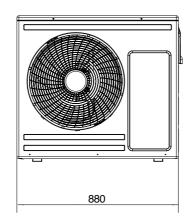
INFORMATION

Technical Information





310



620

940


<u>38</u>

866

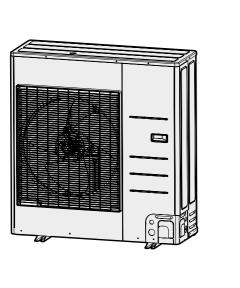
330

679

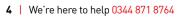
1) 5kW



Model (nominal Capacity)	5kW	8kW	12kW	16kW		
SCOP	4.31	4.35	4.63	4.43		
Power Supply		1Φ, 220~240V, 50Hz				
COP @ 35°c	4.85	4.85 4.52		4.42		
MCS REFERENCE NO.	011-1W0592	011-1W0593	011-1W0591_1	011-1W0591_2		
Operating Temperature (min/max)	- 25°c ~ 35°c					
Minimum System Flow Rate	12 LPM	20 LPM	30 LPM	30 LPM		
Breaker Size	16A	20A	32A	32A		
Piping Connections	1" BSP	1" BSP	1" BSP	1" BSP		
Net Weight	58.5kg	76kg	110kg	110kg		
Pre Charged R32	1kg	1.15kg	2.2kg	2.2kg		
Compressor		Twin Rotary Compressor				
Sound Pressure Level	45dBA	48dBA	50dBA	52dBA		
Sound Power Level	61dBA	63dBA	64dBA	66dBA		
Unit Casing	Single Fan	Single Fan	Double Fan	Double Fan		



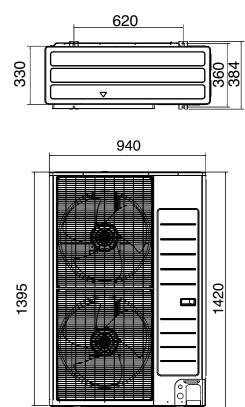
<mark>2)</mark> 8kW





<mark>3)</mark> 12&16kW





ALPHA HYDRO

ACCESSORIES

Technical Information

Key MHT Heat pump flow

RHT Heat pump return

MZ1 Main zone 1 heating circuit flow

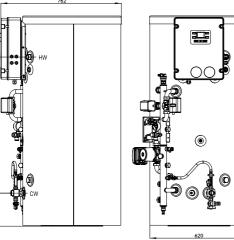
MZ2 Zone 2 heating circuit return (optional - remove blanking cap)

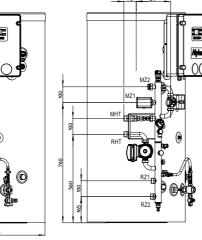
RZ1 Main zone 1 heating circuit return

RZ2 Zone 2 heating circuit return (optional - remove blanking cap)

CW Cold water in

HW Hot water out





Result Load profile		Hydro 5 XL	Hydro 8 XL	Hydro 12 XL	Hydro 16 XL	Symbol
Heating up time	h:min	2:00	1:19	0:49	0:39	t,
Heating up electrical energy consumption	kWh	2.80	2.80	2.74	3.11	Weh-HP
Stand-by power input	w	46	41	42	46	Pes
Total useful energy content during load profile	kWh	19.15	19.14	19.14	19.12	QLP
Total energy consumption during load profile	kWh	7.00	7.43	7.60	8.05	WEL-LP
Daily electrical energy consumption	kWh	6.97	7.41	7.58	8.03	Qelec
Coefficient of performance		2.74	2.58	2.52	2.37	СОРони
Water heating energy efficiency	%	114	106	104	98	Ŋwh
Annual electrical energy consumption	kWh/a	1474	1577	1613	1708	AEC
Reference hot water temperature	°C	50.03	48.22	46.92	47.31	Ө :wн
Maximum volume of mixed water at 40°C	L	248.7	232.8	221.5	222.4	V 40
Rated volume of tank, where applicable	L	206	206	206	206	Vm
Rated heat output	kW	4.33	6.17	9.49	11.89	Prated
Seasonal coefficient of performance		2.74	2.58	2.52	2.37	SCOPDH



CONTROL PANEL

To save installation time and space, the pre-plumbed 200 cylinder assembly is fitted with a fully wired control panel.

Only connection to the outside heat pump using a two-core cable is required and a 13A power supply connection.

Settings and commissioning via the push button digital display.

The Smartech thermostat is then wirelessly connected for temperature and time user settings with a Wi-Fi user App option.

An optional second heating zone can be served directly from the cylinder with the second zone kit valve and Smartech expansion kit.





Smartech control



2nd zone kit for use with the optional Smartech expansion kit



Anti-vibration feet (all models)



Wall bracket (5kW and 8kW models only)

www.alpha-innovation.co.uk



HEAD OFFICE

Nepicar House London Road Wrotham Heath Kent TN15 7RS

USEFUL NUMBERS

 General sales enquiries
 0344 871 8760

 Order/Delivery enquiries
 0344 871 8761

 Sales order fax
 0344 871 8762

 Sales order email
 orders@alpha

 Training academy
 0344 871 8763

 Technical helpline
 0344 871 8764

0344 871 8760 0344 871 8761 0344 871 8762 orders@alpha-innovation.co.uk 0344 871 8763 0344 871 8764

HYDR00523

www.alpha-innovation.co.uk



